

SMARTBUYS MARCH-APRIL 2021

Big savings on some of your favorite brands from Capital Electric



Not all products available at all locations. Capital Electric is not responsible for misprints or typos. Prices valid March 1 - April 30, 2021 unless otherwise noted. Prices and offers are subject to change or cancellation without notice. Speak to your Capital Electric salesperson for more details. Shop online 24/7 at capitalelectricsupply.com!

The electrical distributor of choice



CONNECTRAC' EXPRESS WIREWAYS

Pre-wired Power | Quick & Simple Installation | Accommodates Data | Ultra-low Profile System



NEW PRODUCTS!

EXPRESS WIREWAYS



2.7 Under-Carpet Wireway Express Kit

A hidden solution for power & data used in spaces with carpet tiles.

- Most popular Express Kit
- Elegantly disappears under carpet tiles
- Most forgiving install
- Don't have to cut carpet

SKU	DESCRIPTION	INCLUDES	TECH INFO
XP-UN-096-288Q	8′ Wireway with quad receptacle	24' pre-wired power infeed, top cap, bottom track, ABS plastic and MDF ramps, wall base trim	 Holds (0-4) Data Cables 1000 lb load test



2.7 On-Floor Wireway Express Kit

Installs on top of any flooring to supply power & data where it's needed.

- Smallest footprint on-floor
- Quickest install
- Durable anodized aluminum finish

Optional 6' Wireway Extension

Allows on-floor system to extend up to 12' length.

• Cuttable in field for exact sizing

SKU	DESCRIPTION	INCLUDES	TECH INFO
XP-ON-072-288Q	6' Wireway with quad receptacle	24' pre-wired power infeed, top cap, bottom track, end component, wall base trim	 Holds (0-4) Data Cables 1000 lb load test
ON-2.7-072-AL	6' Wireway Extension	Top cap and bottom track (uses wall base trim and end component from original kit)	

CONNECTRAC



07072020

Commercial products

CROUSE-HINDS

Low voltage boxes

More cubic capacity provides adequate space for cable installation and management



Not all products available at all locations. Please speak to your Capital Electric Sales Representative for more information. Capital Electric is not responsible for misprints or typos. Prices are subject to change without notice.



\$114.95 ea.

NEW!! Lithonia Lighting WPX1-LED-P2-50K-MV0LT-DDBXD-M4 24W LED Wall Pack 2900 Lumens 4000K 120/277V [1596323]

\$147.95 ea.

NEW!! Lithonia Lighting WPX2-LED-40K-MVOLT-DDBXD-M2 47W LED Wall Pack 6000 Lumens 4000K 120/277V [1596325]

\$199.95 ea.

NEW!! Lithonia Lighting WPX3-LED40K-MV0LT-DDBXD 69W LED Wall Pack 9200 Lumens 4000K 120/277V [1605749]

> SMARTBUYS Pricing valid March 1 - April 30, 2021





Quick Facts:

- Three sizes deliver 1,550 to 9,200 lumens
- Replace up to 400W metal halide
- Photocell and battery pack options
- Available in 3000K, 4000K and 5000K
- DLC listed
- 5-year limited warranty



Commercial Outdoor

NEW PRODUCTS!

QTE LED

Flood Light

\$41.95 ea.

Lithonia Lighting QTE-LED-P1-120-THK-DDB-M6 24W LED Flood 2500 Lumens 4000K Bronze [1331170]

\$41.95 ea.

Lithonia Lighting QTE-LED-P1-120-THK-WH-M6 24W LED Flood 2500 Lumens 4000K White [1331171]

\$56.50 ea. 1331172

Lithonia Lighting QTE-LED-P2-40K-120-THK-DDB-M6 40W LED Flood 4000 Lumens 4000K Knuckle Fitter [1331172]

\$56.50 ea. 1331174

Lithonia Lighting QTE-LED-P2-40K-120-YK-DDB-M6 40W LED Flood 4000 Lumens 4000K Yoke Mount [1331174]

\$69.95 ea.

Lithonia Lighting QTE-LED-P3-40K-120-THK-DDB-M6 66W LED Flood 6750 LUMENS 4000K Knuckle Fitter [1331175]

\$69.95 ea. 1331176

Lithonia Lighting QTE-LED-P3-40K-120-YK-DDB-M6 66W LED Flood 6750 LUMENS 4000K Yoke Mount [1331176]



LITHONIA LIGHTING

Quick Facts:

- Replaces up to 500W Quartz Halogens
- DLC Listed!
- Available in two colors Textured Bronze and White
- 4000K and 5000K CCT options
- 5 Year warranty

Outdoor









Contractor Select[™]

TFX LED Floodlights

The TFX LED floodlights from Lithonia Lighting deliver the best value in lighting, from a brand you can trust. Superior performance and robust design make this product suitable for any general purpose floodlighting application.

FEATURES:

- Ideal solution to replace up to 400W metal halide floodlights
- Floodlight pays for itself in less than 2 years
- Robust design and cost effective ideal for outdoor installations







\$169.95 ea.

NEW!! Lithonia Lighting TFX1-LED-40K-MVOLT-YK-DDBXD-M6 54W LED Flood 7200 Lumens 4000K Knuckle Mount Bronze [1456181]

\$288.95 ea.

NEW!! Lithonia Lighting TFX2-LED-40K-MVOLT-YK-DDBXD 94W LED Flood 12,000 Lumens 4000K Yoke Mount Bronze [1456183] **\$433.95 ea.** NEW!! Lithonia Lighting TFX3-LED-40K-MVOLT-YK-DDBXD 188W LED

1399575

1456184

40K-MVOLT-YK-DDBXD 188W LED Flood 25,000 Lumens 4000K Yoke Mount Bronze [1456184]





\$93.50 ea.

NEW!! Lithonia TWR1-LED-ALO-40K-MVOLT-DDBTXD-M2 Wall Pack [1399575]

Adjustable light output 1,100 - 6,200 Lumens.

\$175.50 ea.

Wall Pack [1475285] Adjustable light output 3,050 to 11,800 Lumens.

Adjustable Light Output Feature allows the contractor to adjust light input during installation.

BOLLARD RETROFITS 360° OMNI DIRECTIONAL DESIGN











40°F to 122F











ED-8029M







RATED LIFE



VOLTAGE*





MOUNTING

three color temps in one



change color temperatures with the click of a switch

• Default setting is 4000K but can be changed to 3000K or 5000K with a flip of a switch.

- Available in 11W, 14W, 18W & 24W models replacing up to 150W HID.
- FlexColor allows for a reduction of skus needed to be stocked.
- Multi-directional mounting capability & 360° design. Use base down, base up or base sideways without affecting performance.
- Pretested & potted drivers are burnt in 3x prior to shipping and protected against vibration & moisture.
- Expertly engineered to work efficiently in enclosed fixtures & damp environments, while also protected against insects & dust.
- Dual stage MOV protection with integrated 6kA surge.

Light Efficient Design LED-8037E345-A 11W Flex Color Bollard Lamp Replacement Lamp Med Base [1606195]

Light Efficient Design LED-8038E345-A 14W Flex Color Bollard Lamp Replacement Lamp Med Base [1606196]

> Light Efficient Design LED-8039E345-A 18W Flex Color Bollard Lamp Replacement Lamp Med Base [1606197]

Light Efficient Design LED-8039M345-A 18W Flex Color Bollard Lamp Replacement Lamp Mogul Base [1606198]

Light Efficient Design LED-8029E345-A 24W Flex Color Bollard Lamp Replacement Lamp Med Base [1606199]

Light Efficient Design LED-8029M345-A 24W Flex Color Bollard Lamp Replacement Lamp Mogul Base [1606200]

Let Capital be your source for electrical PVC, steel, and flex conduit







LOCALLY IN STOCK




Visit our local counter or call your local rep for all your electrical conduit needs.

L[®] legrand[®]

Legrand Cablofil Cable Trays

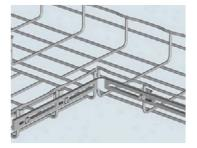
The Cablofil Wiremesh Cable Tray concept is based upon performance, safety and economy; three qualities which make Cablofil Wiremesh Cable Tray system preferred by installers. Cablofil adapts to the most complex configurations, and its structure gives maximum strength for minimum weight. The ease of creating fittings, carried out on site, as well as the wide range of unique and universal accessories gives complete freedom in routing combined with exceptionally fast installation.



322154 **Cablofil Legrand** CF54/150EZ Cable Tray [322154]

96225 **Cablofil Legrand** CF54/200EZ **Cable Tray** [96225]







Cablofil Legrand EZT90EZ 90° Bend and T Kit [99642]





95190 **Cablofil Legrand** CF105/450EZ Cable Trav [95190]

KICHLER Kichler 52" LED STARKK Series Ceiling Fan



39.95 ea.

Kichler 330174NI 52" Starkk Ceiling Fan W/ LED Light Kit Brushed Nickel Finish [1105453]



Kichler 330174MWH 52" Starkk Ceiling Fan W/ LED Light Kit Matte Whte Finish [1087091]



Kit Polished Nickel Finish [1090975]





Fail-Safe

GAW Germicidal Air Wall Mount

- Able to be used in occupied spaces
- Designed to use the latest in Germicidal UV source technology
- Compact 2ft length
- Large area of coverage
- Horizontal distribution keeps GUV in upper air
- UL 1598 Listed
- Minimum Ceiling Height of 9'
- Minimum Mounting Height 8'3" to bottom of the fixtures
- Professional layouts can be completed by Cooper Lighting Solutions upon request



Fail-Safe

GAC Germicidal Air Ceiling Mount

- Able to be used in occupied spaces
- Designed to use the latest in Germicidal UV source technology
- Compact 2ft length
- Large area of coverage
- Horizontal distribution keeps GUV in upper air
- UL 1598 Listed
- Minimum ceiling height of 9'
- Minimum recommended spacing is 12' on center and 6' from nearest wall
- Professional layouts can be completed by Cooper Lighting Solutions upon request

Pure protection against bacteria and viruses using the power of light



Metalux



NEW PRODUCTS!



The CGT Panel LED series is the contractor go-to panel providing customers an affordable panel that fits in shallow plenums with room to spare. Acrylic micro optics provide uniform illumination from corner to corner. It's back-lit, durable design provides immediate opportunities to replace fluorescent fixtures with a LED solution. CGT is an excellent lighting solution for commercial office spaces, schools, healthcare and retail merchandising areas.





\$29.95 ea.

NEW!! Cooper Lighting Solutions HLA406VWFL9FS1EMWR

4" LED Directional with Remote Driver/Junction Box

[1469796]

- Can ess, recessed lighting without requiring a housing or j-box
- Airtite, wet rated, can be used in shower and outdoor light applications
- Wide beam angle, 80°
- Housing and j-box not required; easy to install spring clips firmly secure fixture in ceiling
- Repositionable driver junction box



HLB SL4 Series 6 Inch

\$14.95 ea.

NEW!! Cooper Lighting Solutions HLBSL6-09-9FS23-1E-MW-R, 2700K/3000K/3500K [1545919]

\$14.95 ea. 1545921

NEW!! Cooper Lighting Solutions HHLBSL6-09-9FS35-1E-MW-R, 3000K/4000K/5000K [1545921]

HLB SL4 Series 4 Inch

13.95 ea. 1545922

NEW!! Cooper Lighting Solutions HLBSL4-06-9FS23-1E-MW-R, 2700K/3000K/3500K [1545922]

\$13.95 ea.

NEW!! Cooper Lighting Solutions HLBSL4-06-9FS35-1E-MW-R, 3000K/4000K/5000K [1545923]

HALO

HLBSL

LED Lens Downlight with Remote Driver / Junction Box

Typical Applications

Residential

Top Product Features

- Direct mount does not require recessed housing or junction box
- Delivers up to 1,049 lumens
- Achieves L70 at 35,000 hours in IC and non-IC applications
- 3 temperature CCT selectable. 2700K/3000K/3500K and 3000K/4000K/5000K models







NEW PRODUCTS!



Square Polycarbonate CCT Motion Floodlight Series



NEW PRODUCTS!





MST18VC Series

MST28VC Series

Catalog Number	Non-LED Equivalent	Head Count	Lumens	Watts	Voltage	Mounting	Controls	UPC
MST18VCB	90W Inc.	2	1,346	13	120V	Wall / Eave	M (180°)	080083837236
MST18VCW	90W Inc.	2	1,346	13	120V	Wall / Eave	M (180°)	080083837250
MST28VCB	180W Inc.	2	2,200	20	120V	Wall / Eave	M (180°)	080083837274
MST28VCW	180W Inc.	2	2,200	20	120V	Wall / Eave	M (180°)	080083837298

\$46.95 ea.

NEW!! Cooper Lighting Solutions MST18VCB Twin Motion LED Flood Light 1100LM Bronze [1480045]

NEW!! Cooper Lighting Solutions MST18VCW

Twin Motion LED Flood Light 1100LM White [1480046]

6.95 ea.

\$58.95 ea.

NEW!! Cooper Lighting Solutions MST28VCB Twin

Motion LED Flood Light 2000LM Bronze [1480047]

NEW!! Cooper Lighting Solutions MST28VCW Twin Motion LED Flood Light 2000LM White [1480048]



Save money

Save time

Peace of mind

The Metalux FM is an Energy Star LED flushmount that comes with a field selectable CCT switch. The FM with selectable CCT provides light color options (from warm to bright white) to suit any decor and space. Typical surface mount applications include bedrooms, closets, corridors, stairways, and utility rooms.







NEW PRODUCTS!

HLB8





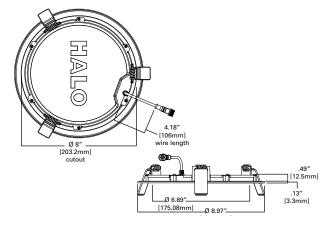
\$53.95 ea.

NEW!! Cooper Lighting Solutions SMD12R209SWHE 12" Round Surface Mount Fixture 2000 Lumen 120v/277v CCT Selectable 0-10V dimming [1605823]



\$33.95 ea.

NEW!! Cooper Lighting Solutions HLB8169FS1EMWR 8" Round Wafer LED Trim 120v CCT Selectable 1600 Lumens, Phase Cut Dimming [1605824]



\$53.95 ea.

NEW!! Cooper Lighting Solutions HLB8LS9FSE010MWR 8" Round Wafer LED Trim 120/277v CCT Selectable Lumen Selectable (1400-1900-2400) 0-10V dimming [1605825]



Cooper Lighting Solutions RA6069S1EWHDMR 6" Adjustable Gimbal Direct Mount LED Trim CCT Selectable [1575216]

Cooper Lighting Solutions RA4069S1EWHDMR 4" Adjustable Gimbal Direct Mount LED Trim CCT Selectable [1575217]

Crosstour LED wall pack series

Lumark

Cooper Lighting Solutions XTOR2B 18W LED WALL PACK 5000K 120/277V [1175559]

Cooper Lighting Solutions XTOR3B 26w LED WALL PACK 5000K 120/277V [1181900]

Cooper Lighting Solutions XTOR4B 38W LED WALL PACK 5000K 120/277V [1175561]

Cooper Lighting Solutions XTOR6B 58W LED WALL PACK 5000K 120/277V [1180986]

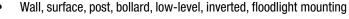
Cooper Lighting Solutions XTOB88

Cooper Lighting Solutions XTOR8B 81W LED WALL PACK 5000K 120/277V [1168712]



Capital Electric

A Sonepar Company



Patented, slim, low-profile LED design

- Die-cast aluminum, hinged, removable door and back box
- 18W, 26W, 38W, 58W, 81W models
- Secure lock-hinge and single-point closure
- Mounts to a variety of junction boxes or conduit entries
- Silicone-sealed optical LED lens, Available in 5000K or 4000K (CCT)
- 120V, 120-277V and 347V models available
- Optional floodlighting kit converts from wall to floodlight



Not all products available at all locations. Please speak to your Capital Electric Sales Representative for more information. Capital Electric is not responsible for misprints or typos. Prices are subject to change without notice.

 \blacksquare



\$7.95 ea.

Cooper Lighting Solutions LT460WH6930R 4" LED Recessed Baffle Trim 3000K 120V [1516690]

\$7.95 ea.

Cooper Lighting Solutions LT560WH6930R 6" LED Recessed Baffle Trim 3000K 120V [1510796]

- LED retrofit shallow lens downlight with baffle trim
- Retrofits existing housings with screwbase adapter included
- For use with HALO and other new construction and remodel housings
- 5 color temperatures: 2700K, 3000K, 3500K, 4000K, 5000K CCT; CRI: 90
- Dead Front, non-conductive constrution; L70 at 35,000 hours

- Friction springs holds trim securely to ceiling
- 120V; Phase dimming down to 10%; Lumens: up to 665; Up to 76 lm/W
- Damp and wet location listed for showers and protected ceilings
- Meets NFPA requirements for use in closets; AIR-TITE™
- ENERGY STAR[™] certified; 5-year warranty

Cooper Lighting Solutions HLC9129401EWH 9" Closet Light LED 4000K [1587797]







Lighting Solutions

1587798

Cooper Lighting Solutions HLCMS9129401EWH 9" Closet Light LED 4000K w/ Motion Sensor [1587798]

Sales Note Arc flash relays





Eaton's Bussmann™ series arc flash relay (EAFR) provides unmatched switchgear protection. This relay reduces arc flash energy by quickly clearing the current feeding the arc. The sensitive light inputs with current permissive detection identify multiple arc fault conditions.

The EAFR works to detect and clear faults faster than traditional methods in medium and low voltage switchgear, and the arc flash relay modules and sensors allow for simple integration into electrical assemblies.

Flexible module options allow installers to choose between fiber optic loop cable and wired point sensors

The system can measure both light and current to eliminate nuisance operation, and offers an innovative modular design that allows for simple integration into electrical assemblies, ideal for both new and retrofit installations. The system also helps address arc flash safety concerns outlined in National Fire Protection Agency (NFPA) standard 70E, which covers employee workplace electrical safety requirements.

Bussmann series arc flash relays are now sellable through the Bussmann division.

Applications/installations

- · Low voltage switchgear/switchboards
- · Medium voltage switchgear
- · Low/medium voltage motor control centers

Markets

- · Oil and gas
- Industrial
- · Commercial or institutional infrastructure

Because of the simplicity of the system, all monitoring

is done through contact outputs on the modules. The advantage of this approach is that cybersecurity issues are

Target regions and countries

· Electric utilities

United States

Typical customers

OEMs for:

Low voltage and medium voltage assemblies

Key features and benefits Feature Benefit An innovative module system allows for simple integration Ease of installation into electrical assemblies. Sensitive light inputs with current permissive detects low Arc flash reduction power phase to ground arc faults. The relay's configurable setup provides optional system selectivity, opening the circuit breaker closest to the arc Minimizes downtime flash. Flexible module options allow installers to choose between Ease of installation fiber optic loop cable or wired point sensors. If the point sensor option is selected, the relay can be wired Modular design for easier assembly integration and tested, reducing time and labor costs. **Customer reaction** Reaction Reply I am looking for arc fault reduction in an existing The EAFR system is a combination of arc flash relay installation. Is this system solely for new assembly builds? modules and sensors designed to detect arc flash events. With it's modular design, our system makes an excellent candidate for both new and retrofit installations. I want to avoid nuisance tripping. The EAFR system can measure both light and current to eliminate nuisance operation.

Cybersecurity is a main concern.



Not all products available at all locations. Please speak to your Capital Electric Sales Representative for more information. Capital Electric is not responsible for misprints or typos. Prices are subject to change without notice.

nonexistent.



SMARTBUYS Pricing valid March 1 - April 30, 2021

Capital Electric

Application

ULTRA LED HID replacement lamps are ideal for indoor high/low bay lighting and outdoor decorative post top fixtures in walkway lighting applications.

Benefits and Features

- Lasts up to 5 times longer than HID lamps
- No warm-up time, instant on with full light output and stable color
- Consumes up to 76% less energy than equivalent HID lamps while delivering same light output
- Rated for open and enclosed fixtures
- Replacement for 70W-400W HID medium/mogul base applications
- Up to 145 LPW
- 3000K, 4000K and 5000K color temperatures
- CRI 80+
- 360° beam angle (or omnidirectional) with Type V distribution

Electrical

- 120-277Vac
- Power Factor 98%
- 6kV surge protection

Rated Life

- 50,000 hours (L₇₀)

\$21.95 ea. 1554974 NEW!! Sylvania LED18HIDR840 LED HID Replacement, 18 Watt 2600 Lumen 4000K 120-277V [1554074]

Watt, 2600 Lumen, 4000K, 120-277V [1554974]

\$26.95 ea.

NEW!! Sylvania LED27HIDR840-4/CS-1/SKU LED HID Replacement, 27 Watt, 3900 Lumen, 4000K, 120-277V [1536089]

\$39.95 ea.

NEW!! Sylvania LED36HIDR840-4/CS-1/SKU LED HID Replacement, 36 Watt, 5200 Lumen, 4000K, 120-277V [1557308]

NEW!! Sylvania LED54HIDR840 LED HID Replacement, 54 Watt, 7800 Lumen, 4000K, 120-277V [1548260]



Wattage Comparison

Traditional Source	Traditional System Wattage	LED System Wattage	Energy Savings	Energy Savings Over Lamp Life*
HID Metal Halide	70W	18W	74%	\$286
HID Metal Halide	100W	27W	73%	\$402
HID Metal Halide	150W	36W	76%	\$627
HID Metal Halide	150W	45W	70%	\$577
HID Metal Halide	175W	54W	69%	\$666
HID Metal Halide	250W	80W	68%	\$935
HID Metal Halide	320W	100W	69%	\$1,210
HID Metal Halide	400W	120W	70%	\$1,540

*Energy savings over life of lamp calculated at \$0.11/kWh

\$73.50 ea. 1548261 NEW!! Sylvania LED80HIDR840-4/CS-1/SKU LED HID

Replacement, 80 Watt, 11600 Lumen, 4000K, 120-277V [1548261]

\$84.95 ea. 1568722

NEW!! Sylvania LED100HIDR840 LED HID Replacement, 100 Watt, 14500 Lumen, 4000K, 120-277V [1568722]

\$89.95 ea. 1568721

NEW!! Sylvania LED120HIDR840-4/CS-1/SKU LED HID Replacement, 120 Watt, 17400 Lumen, 4000K, 120-277V [1568721]

NEW PRODUCTS!



Meter Main Pedestals

U6220, U6221 & U6226 Series U6434, U6435 & U6436 Series



U6221 installation in Gambills, Maryland.



Potential Applications

Mobile home park needs power distribution with more receptacles.

Ideal for **mobile homes or RV parks** that have a need for more branch circuits. The U6221 has a slender footprint and offers a defined wireway for the utility line side wire, separate from the end user side. These loads are each metered individually by the local utility.



DOT needs compact power distribution.

A Department of Transportation (DOT) was looking for a solution to distribute power to their traffic lights and signals. Milbank and a local rep worked with the DOT and a local utility to provide a more compact solution.



Small commercial business needs freestanding single-tenant power distribution.

Milbank offers several types of meters and meter mains for **commercial businesses**. The U6221 is ideal for a small, freestanding business that may need to **distribute power** to external lighting or signs.



See your Capital Electric Sales Representative for more information.

10″

11"

80″

NEW PRODUCTS!



WAFER TRIM COLOR SELECT 120V [1532626]



\$14.95 Ca. WERGR129FA120WB GINCH LED BAFFLE WAFER TRIM COLOR SELECT 120V [1532628]



\$30.95 ea. NEW!! RAB R2R8930120WB 2 INCH ROUND LED DIRECT MOUNT DOWNLIGHT 3000K 120V [1531749]



S33.95 ea. NEW!! RAB G2R5930120W 2INCH LED GIMBAL DIRECT MOUNT DOWNLIGHT 3000K 120V [1531750]





DIRECT MOUNT DOWNLIGHT 3000K 120V [1551178]



\$9.95 ea.

NEW!! RAB R4R89FA120WS 4 INCH COLOR SELECT LED RECESS RETROFIT SMOOTH TRIM [1600111]





Powerful all-in-one Flat Downlight Select - Impress

your toughest customer with CCT select on the fly

Powerful all-in-one Lightolier LED Flat Downlight Select - Impress your toughest customer with CCT select on the fly and contractor friendly installation connectors. Designed to significantly reduce your installation challenges on site. Get more done in less time!









\$46.97 ea.

Lutron DVCL-153P-WH-2 DIVA 2-PACK PROMO WHITE LED DIMMER [1589368]

The Diva LED+ dimmer provides optimal dimming performance of LED bulbs This dimmer works with up to 150 Watts of dimmable LED/CFL or 600 Watts of incandescent/halogen, allowing you to control multiple bulbs types on the same circuit. It is designed to control a broad range of dimmable LED and CFL bulbsfrom a variety of brands including Philips. Cree, GE, Eco Smart and Lighting Science. The Diva dimmer features a paddle switch to turn your lights off or on---returning the lights to your favorite level. This dimmer also features a discreet slide control next to the switch, allowing you to adjust the lights for any activity. Package includes (2) Diva paddle style dimmers and (2) coordinating Claro wall plates.



Most Connected Smart Lighting Control

Caséta works with more smart home devices than any other smart lighting control brand.







works with the **Google** Assistant

Lutron P-BDG-PKG1P CASETA SMART LAMP TIMER **KIT WITH BRIDGE** [1590991]

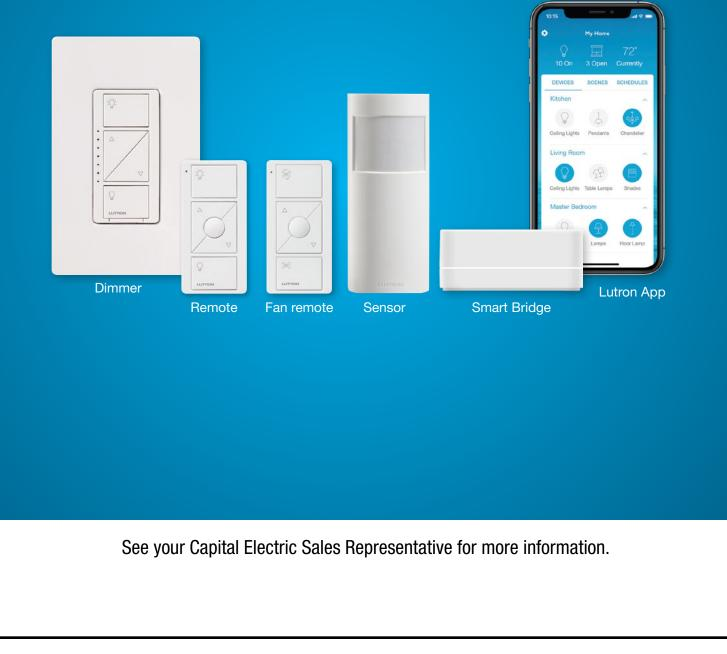
Caseta by Lutron Starter Kit with Smart Bridge, Plug-in Lamp Dimmers (1), Claro Wallplates (1), Pico Remotes (1), Individual Tabletop Pedestals (1); 100 W CFL & LED, 300 W Inc/Hal, 120V

Lutron P-BDG-PKG1W CASETA SMART DIMMER **KIT WITH BRIDGE** [1056335]

Caseta by Lutron Starter Kit with Smart Bridge, In-wall Dimmer (1), Claro Wallplate (1), Pico Remote (1); 150 W CFL & LED, 600 W Inc/Hal, 120V

Caséta by **SLUTRON**

Discover the power of smart lighting



Smart Switch Starter Kit

Homeowner benefits

- · Always come back to a well-lit home
- Easily check which lights are on or off, using the Lutron App
- Add even more convenience by integrating with Siri, Alexa, or the Google Assistant
- Have outdoor lights scheduled to automatically turn on at dusk and off at sunrise

Take advantage of the geofencing feature to turn lights when you come home Ideal for outdoor lighting

Caséta Wireless

Hassle-free scheduling

- · Schedule outdoor light changes by sunrise/sunset or time of day
- · No need to come back and adjust the schedule for daylight saving time

Features to sell around

- · Once you add the Smart Bridge, it's easy to add additional devices to the system
- · Can integrate with the homeowner's favorite voice assistant
- The Smart Bridge doesn't depend on the home's Wi-Fi (if the Wi-Fi goes down, Caséta still works)

Potential add-ons

- · Additional switches or dimmers throughout the home
- · Pico remotes for additional points of control

You could also set up Smart Away, geofencing, and other app features, for added value for the homeowner



Dimmer Kit with Smart Bridge

Homeowner benefits

- · Create the right light for any occasion
- Easily check which lights are on or off, using the Lutron App
- Add even more convenience by integrating with Siri, Alexa, or the Google Assistant

Ideal for the kitchen and living, family, and dining rooms

Caseta Wireless

Add more smarts – without stress

- · Easily add on to projects when you're adding retrofit light kits
- · Simply plug the Smart Bridge into the router, download the Lutron App, and follow the instructions
- No neutral required --ideal for older homes

Features to sell around

- · Once you add the Smart Bridge, it's easy to add additional devices to the system
- · Can integrate with the homeowner's favorite voice assistant
- The Smart Bridge doesn't depend on the home's Wi-Fi (if the Wi-Fi goes down, Caséta still works)
- · Dim or brighten lights to create the perfect atmosphere for any activity

Potential add-ons

- · Additional switches or dimmers throughout the home
- · Pico remotes for additional points of control

Not all products available at all locations. Please speak to your Capital Electric Sales Representative for more information. Capital Electric is not responsible for misprints or typos. Prices are subject to change without notice.



LUTRON

nVent ERICO Cadweld Plus Impulse Exothermic Welding Control Unit



CONNECT AND PROTECT

Our latest innovation, the **nVent ERICO Cadweld Plus Impulse Exothermic Welding Control Unit**, brings you the highest level of flexibility and ease of use of any of our ignition systems. Precision engineered, the control unit lets you choose your power source: from off-the-shelf AA-batteries to the rechargeable Lithium-Ion packs you have on your job site.

Why should you choose our latest ignition system? Safety, power and ease-of-use.

SAFETY

- Self-closing trigger guard prevents accidental ignition, providing added safety
- LED ignition counter provides instant feedback on the timing of the ignition and is visibile in sunny outdoor conditions
- Five second delay in ignition is a safety feature to allow the user to stop ignition, if necessary

POWER

- Battery life indicator integrated into the unit for real-time updates on battery life; compatible with both AA and rechargeable batteries
- Includes AA alkaline batteries to power approximately
 600 connections
- Rechargeable batteries from Milwaukee® or DEWALT® can be used to power approximately 1500 connections using a 4Ah battery
- Battery adapters available for use with either Milwaukee® or DEWALT® rechargeable batteries (sold separately)

EASE-OF-USE

- High temperature lead with single molded insert into the control unit keeps the most-often replaced component of ignition systems more securely attached and reliable
- Easy-to-use alligator clip design of the termination clearly shows a positive connection in the viewing window
- · Enhanced power tool style grip is ergonomic and easy to hold



Part Number	Cable Length	Batteries	Working Temperature
PLUSCU2L6	6'	8 Standard AA Batteries	0 – 130 °F
PLUSCU2L15	15'	8 Standard AA Batteries	0 – 130 °F

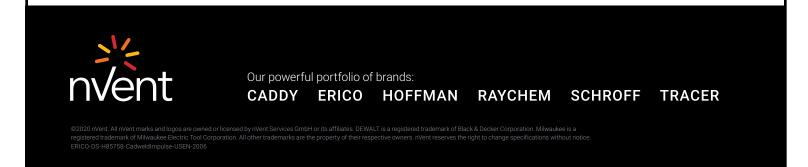
WHAT'S INCLU	IDED				
Part Number	Item Description	Control Unit	Leads	AA Batteries	Battery Adapter
PLUSCU2L6	Control Unit with 6' Lead	Base Control Unit	6' length	8 Alkaline	For AA batteries
PLUSCU2L15	Control Unit with 15' Lead	Base Control Unit	15' length	8 Alkaline	For AA batteries
PLUSCU2RLD6	Replacement Lead, 6'		6' length		
PLUSCU2RLD15	Replacement Lead, 15'		15' length		
PLUSCU2BAA	AA Battery Adapter				For AA batteries
PLUSCU2BM	Milwaukee® Battery Adapter				For Milwaukee® 18V rechargable batteries
PLUSCU2BD	DEWALT® Battery Adapter				For DEWALT® 20V rechargable batteries

The control unit is part of the nVent ERICO Cadweld family, which includes:

- 1. Standard and custom exothermic mold configurations
- 2. Welding material
- 3. Tools and accessories



See your Capital Electric Sales Representative for more information.



nVent CADDY Heavy Duty Telescoping Bracket



CONNECT AND PROTECT

For ultimate stud-wall flexibility and snap-in time savings, choose the nVent CADDY Heavy Duty Telescoping Bracket and Box Mounting Plate. We created this product grouping after listening to the electrical contractor community, designing a solution that makes the job easier, repeatable and reliable. The result is a system based on a telescoping bracket that adapts to studs spaced 16" to 24", and a snap-in box mount with ultimate flexibility.

Made to work with data and electrical applications, choose the telescoping bracket and box mounting products for your next job; and provide your team the flexibility they need – with the confidence that it is installed right the first time.

HEAVY DUTY TELESCOPING BRACKET





- Maximize speed and job efficiency with snap-on box mounting plates (sold separately)
- Install box mounting plates with a just a snap; securely at any position in the telescoping bracket
- Rigid design eliminates the need for far-side support
- Repeatable, time-saving design is ready to use right from the box
- Compatible with wood or metal studs, spaced from 16" to 24"

nVent CADDY TB1624HD [1573014]

Part Number	Material	Finish	Stud Spacing Adjustability	Box Size	Standard Packaging Quantity
TB1624HD	Steel	Pregalvanized	14 1/2" – 25"	4" 4 11/16" 5"	25 pc

BOX MOUNTING PLATE



nVent CADDY Glider Electrical Box Attachment, Screwless







FEATURES

- Secures electrical boxes to the TSGB without tools or screws
- Innovative design securely clips onto electrical box eliminating attachment screw
- Electrical boxes can be easily positioned along TSGB
- Allows closer installation of multiple boxes between or against the studs
- · Allows for easy repositioning of electrical boxes
- Ideal for pre-fab assemblies
- · Allows for fast and easy opening and closing





nVent CADDY TSGLDR2 [1579994]

Part Number	Material	Finish	Standard Packaging Quantity
TSGLDR2	Spring Steel	nVent CADDY Armour	100 рс



Our powerful portfolio of brands: CADDY ERICO HOFFMAN RAYCHEM SCHF

IEM SCHROFF TRACER

NEW PRODUCTS!

Elevate your design vision with just the flip of a switch with our Intrinsic Surface Mount LED Collection. The simple, classic design of these light fixtures can easily be installed into a variety of style applications in both residential and commercial settings. We offer two different sizes of surface mounts, both coated in a crisp white finish, to meet your unique design needs. Each smooth trim ring surrounds an integrated LED light fixture ready to emit general ambient lighting wherever it calls home in your design plan.

PROGRESS LIGHTING[™]

Specifications:

- Diffused polycarbonate lens
- Integrated AC LED technology 3000K, 90 CRI, 1000 lumens (delivered)
- Diffused polycarbonate lens controls direct glare from the LEDs
- Lumen output and distribution comparable to a 75W incandescent lamp
- Dimmable to 10% brightness with many Electronic Low Voltage (ELV) & Forward Phase (TRIAC) dimmers
- CSA Listed for Wet Location applications
- ENERGY STAR listed
- Meets California Title 24 JA8 2019
- Fixture installs to 4" Octagon metallic junction boxes, 4" Round non-metallic junction boxes and 4" x 1/2" round ceiling pan junction box.
- Maximum 26 luminaires on a circuit (without dimmer).
- 50,000 hour rated lifetime
- Dimmable to 10% brightness (See Dimming Notes)
- Mounting strap for outlet box included
- 6 in of wire supplied

Performance:

Number of Modules	1
Input Power	15.5 W
Input Voltage	120 V
Input Frequency	60 Hz
Lumens/LPW (Delivered)	1,000/64 (LM-79)
ССТ	3000 K
CRI	90 CRI
Life (hours)	50000 (L70/TM-21)
EMI/RFI	FCC Title 47, Part 15, Class B
Min. Start Temp	-30 °C
Max. Operating Temp	30 ℃
Warranty	5 year warranty
Labels	cCSAus Wet Location Listed
	ENERGY STAR [®] qualified
	Meets California Title 24 JA8-2019



1527084 **\$13.95 ea.** NEW!! Progress Lighting P810013-028-30 7" LED Surface Mount Trim [1527084]



Capital Electric

Square D QO Plug-on Neutral

Industry's Leading Feature for Load Centers and Advanced Function Circuit Breakers

Due to its overwhelming success, Square D by Schneider Electric now offers all QO single-phase, convertible main Load Centers, 12 spaces and greater with the industry's leading PoN architecture.


Designed for reliability, the QO[™] Plug-on Neutral CAFI Circuit Breakers connect directly to the neutral bar, providing a time and labor-saving installation.

Accessories and covers listed for use with standard QO Load Centers are listed for use with QO PoN Load Centers as well.

QO PoN Load Centers are now listed for use QO Tandem Circuit Breakers (QO T non-CTL) which increase the number of circuits a Load Center can facilitate QO PoN Load Centers are also fully compatible with "pig-tail" circuit breakers.

PoN benefits have proven to bring:

- Fewer connections: Saves time & Reduces mistakes that lead to call backs
- Reduced wire in the gutter: Easier to work, more professional appearance
- Elimination of pigtail wiring mistakes by providing a reliable neutral connection
- All these attributes contribute to a lower total installed cost







by Schneider Electric

Not all products available at all locations. Please speak to your Capital Electric Sales Representative for more information. Capital Electric is not responsible for misprints or typos. Prices are subject to change without notice.

capitalelectricsupply.com

NEW PRODUCTS!

QO[™]/Homeline[™] 2-Pole Ground-Fault Circuit Breakers

SQUARE D

■ Compliant with NEC[®] GFCI requirements

Features:

- Square D[™] Qwik-Gard circuit breakers provide overload and short circuit protection combined with Class A ground fault protection for people.
- QO GFI circuit breakers feature Visi-Trip[™] for visual trip indication.
- Complies with UL 943 standard for GFCI protection.



2-Pole GFI Circuit Breakers from Square D[™] by Schneider Electric:

A	Qwik-G	ard 2P common trip GFI circuit I	preakers
Ampere Rating	QO Plug-on - 120/240 Vac	QOB Bolt-on - 120/240 Vac	Homeline Plug-on - 120/240 Vac
	10 k AIR - 2 spaces required	10 k AIR - 2 spaces required	10 k AIR - 2 spaces required
15	QO215GFI	QOB215GFI	HOM215GFI
20	QO220GFI	QOB220GFI	HOM220GFI
25	QO225GFI	QOB225GFI	HOM225GFI
30	QO230GFI	QOB230GFI	HOM230GFI
35	QO235GFI [†]	QOB235GFI [†]	HOM235GFI [†]
40	QO240GFI	QOB240GFI	HOM240GFI
45	QO245GFI [†]	QOB245GFI [†]	HOM245GFI [†]
50	QO250GFI	QOB250GFI	HOM250GFI
60	QO260GFI	QOB260GFI	-
60 A	QO260GFI3W	-	-



by Schneider Electric

Square D[™] Residential Enclosed Circuit Breakers are designed to be code compliant, easy to install, customizable and highly reliable. These rainproof Residential Enclosed Circuit Breakers are suitable for use only as service equipment since they feature a UL67 service entrance barrier, factory applied Emergency Disconnect and Service Entrance labels, and the ability to select between factory installed molded circuit breakers (150 200A @ 25k AIR) or field installable molded circuit breakers (70 200A @ up to 100k AIR).



Service Entrance Devices

Table 1.91: Residential Enclosed Circuit Breakers with PowerPact Q Frame MCBs

Enclosure	Mains Rating	Short Circuit Rating	Commercial Reference	Included in Package
Rainproof NEMA 3R	150A	25kA	Q2150MRBE	Factory Installed: (1) QDL22150, (1) service entrance barrier, (1) emergency disconnect label & (1) service disconnect label
Rainproof NEMA 3R	200A	25kA	Q2200MRBE	Factory Installed: (1) QDL22200, (1) service entrance barrier, (1) emergency disconnect label & (1) service disconnect label

Square D Q2150MRBE Service Entrance Residential Enclosure MB 150A [1617629]



Square D Q2200MRBE Service Entrance Residential Enclosure MB 200A [1617259]





See your Capital Electric Sales Representative for more information.



\$9.95 ea. 3M FB-FOAM-ORANGE Fire Block

Foam [630233]

- Tested as a Type V residential Fireblock to ASTM E 84 (modified)
- Durable foam is heat-resistant (up to 240°F/115°C)
- Acts as a draftstop to help reduce air infiltration
- Thermal insulator foam offers an R-Value of 4-5/inch (25.4 mm) typical
- Fireblock foam is ready-to-use (no mixing required)
- Tack-free in approximately 5 minutes



\$4.75 ea. 3M FB-136 10.1FL OZ Fire Block Sealant

3M FB-136 10.1FL OZ Fire Block Sealant Cartridge 12/CASE [55592]

- Tested as a Type V residential Fireblock to ASTM E 84 (modified)
- Durable caulk is heat-resistant (up to 2000°F/1093°C)
- Acts as a draftstop to help reduce air infiltration
- Thermal insulator offers an R-Value of 4-5/inch (25.4 mm) typical
- FB-136 is ready-to-use (no mixing required)
- Tack-free in approximately 15 minutes



\$11.50 ea. 3M CP-25WBPLUS 10.1 OZ Fire

Caulk [33476]

- Firestop tested for through penetration applications up to 4 hours in accordance with ASTM E814 (UL 1479) and CAN/ ULC-S115
- Sag-resistant properties offer clean application as well as strong adhesion in both wall and floor applications
- Water-based and paintable sealant provides easy application and clean-up
- Sealant is re-enterable and repairable
- Fire resistance tested for static construction joint systems in accordance with ASTM E 1966 (UL 2079)
- Sealant helps minimize sound transfer

\$14.25 ea. 3M CP-25WBPLUS-20 OZ Fire BRR Caulk Sausage Pack [5472]







Not all products available at all locations. Please speak to your Capital Electric Sales Representative for more information. Capital Electric is not responsible for misprints or typos. Prices are subject to change without notice.

U.S. fl. oz. (298 mi



\$12.75 ea. 3M 1000-N/S-10.1 OZ Silicon Seal Cartridge [489824]

- Firestop tested up to 3 hours in accordance with ASTM E814 (UL 1479) and CAN/ULC-S115
- Fire resistance tested for construction joint (including curtain wall) systems in accordance with ASTM E 1966 (UL 2079), ASTM E 2307
- Excellent caulk rate and sealant can be applied with conventional caulking equipment
- Non-slump, halogen-free formula provides strong adhesion

\$5.25 ea.

3M MPP+4X8 Moldable Putty Pad [55681]

- Pliable one-part intumescent firestop material is designed for wall
 openings and through penetrations
- Provides draft and cold smoke seal, helps reduce noise transfer
- Firestop tested for through penetration and membrane applications for up to 4 hours in accordance with ASTM E 814 (UL 1479)
- Excellent adhesion to a wide range of construction materials





\$6.75 ea. 3M CGM-W Winter Comfort Grip Gloves - Medium [1082343]

\$6.75 ea. 3M CGL-W Winter Comfort Grip Gloves - Large [1059177]

\$6.75 ea. 3M CGXL-W Winter Comfort Grip Gloves - X-Large [1060208]







Low cost • Fits several cable sizes • Dry locations only



Save time and money! Arlington's new, low cost MC cable fittings in a variety of sizes, are super-convenient and cost-effective. Each fitting has a built-in end stop, but also comes with additional end stop bushings that accommodate different size cable bundles. ONE trade size fits several cable sizes!

If required, using an end stop bushing is fast and easy. There's no need to remove the strap. Just loosen the screws and insert the bushing that works the best with the cables you're installing in dry locations.

Our zinc diecast MC cable fittings cost much less than steel or malleable iron fittings – and reduce inventory.

- Built-in end stop in fitting
- UL/CSA Listed

Cable Bundle Diameter-2" Trade Size (8415)

		eter-2	Irade SIA	26 (8415)
	Outer Diameter:	MIN.	MAX.	
	of Cable	1.70	2.20	
	of Wire Bundle	1.55	2.05	
	Examples of 3- and usable with 2" Trad			bles
	Conductor size/			250-4
	# of conductors	300-4	350-3	350-4
	(AWG/KCMIL)	500-3		
¢	Arling	' (म tor		

Commercial Grade Strut (C22)

Strut



Introducing new commercial grade strut

Eaton's B-Line Business offers the strength of a 12 gauge strut in a lighter weight design. C22 is available in solid and SH hole patterns and is available in 2 lengths (10 foot and 20 foot). The Commercial Grade Strut offering is compatible with B-Line's diverse offering in strut fittings. C22 is offered in a G90 pre-galvanized finish.

Span (i	in)		B-Line	Gregory®† G-Strut®†	Haydon®†	T & B®† Superstrut®†	Unistrut®†	
	Part Number		C22	G-582	H-132	A-1200	P1000	
24	Uniform Loa	d* (lbs)	1813	1610	1740	1766	1690	
	Deflection* ((in)	0.058	0.050	0.06	0.058	0.060	
Span (in)	Uniform Load (Lbs.)	Deflect (In.)	tion		Material Number	Part Number	Description	
12	2780	0.	011		12369054	C22-120GLV	Solid, 10' len	gth
24	1813	0.	058		12369056	C22-240GLV	Solid, 20' len	gth
36	1209	0.	131			C22SH-120GLV	Slotted (9/16	" x 1-1/8" on
48	921	0.	237		12369057		2" centers), 1	0' length
60	737	0.	370			C22SH-240GLV	Slotted (9/16	" x 1-1/8" on
72	614	0.	533		12369058		2" centers), 2	0' length
84	526	0.	725					0
96	453	0.	931		Dimer	Dimensions: 1%" x 1%"		
108	403	1.	180		Dimor			
120	362	1.	454					

[†]All marks shown are properties of their respective owners. Information contained in the above chart for competitive comparison was obtained through the respective websites of the companies listed.

*B-Line has made every effort to ensure the integrity of the contents of this document. However, B-Line cannot accept responsibility for errors, that may have been caused by changing dimensions/part numbers, or for typographical or clerical errors in the preparation of this document. The data and dimensions are provided are for reference only. B-Line does not assume responsibility for the selection, use, or maintenance of any product. Responsibility for the proper selection, use, and maintenance of any B-Line product remains solely with the purchaser and end-user. Information is subject to change without notification.



Features:

- Strength to Weight Ratio is higher than 12 gauge 1%" x 1%" Strut
- Load ratings are 5% or greater than 12 gauge 1%" x 1%" Strut
- Commercially available
- Available in G90 pre-galvanized finish
- Available in solid and SH hole patterns
- Available in two lengths: 10 foot and 20 foot
- Resistance to slip meets or exceeds 12 gauge listings for %"-16 hardware (%" channel nut thickness)
- Pull-out meets or exceeds 12 gauge listing for / "-13 hardware (%" channel nut thickness)
- Additional engineering test data
 available upon request
- Available with B-Line Standard Terms and Conditions



Protector® Series

GENERAC

Protector® Series

PROTECTOR[®] SERIES Standby Generators Liquid-Cooled Gaseous Engine

INCLUDES:

- Two-Line LCD Multilingual Digital Evolution[™] Controller (English/Spanish/French/Portuguese) with external viewing window for easy indication of generator status and breaker position.
- Capability to be installed with 18" (457mm) of a building*
- True Power™ Electrical Technology
- Isochronous Electronic Governor
- Sound Attenuated Enclosure
- Closed Coolant Recovery System
- Smart Battery Charger
- UV/Ozone Resistant Hoses
- ±1% Voltage Regulation
- Natural Gas or LP Operation
- 5 Year Limited Warranty
- UL 2200 Listed

Note: 25-45 kW units are field convertible between natural gas or liquid propane. 60 kW units are built per fuel requirement and are not convertible. *Only if located away from doors, windows, and fresh air intakes, and unless otherwise directed by local codes. Applicable for 25kW and 30kW units only.

Standby Power Rating



Model RG025 (Aluminum - Bisque) - 25 kW 60 Hz

Model RG030 (Aluminum - Bisque) - 30 kW 60 Hz

Model RG036 (Aluminum - Bisque) - 36 kW 60 Hz

Model RG045 (Aluminum - Bisque) - 45 kW 60 Hz

Model RG060 (Aluminum - Bisque) - 60 kW 60 Hz



Meets EPA Emission Regulations 25, 30 & 45 kW CA/MA emissions compliant 36 & 60 kW not for sale in CA / MA

103644

Generac RG02515ANAX RG SERIES GENERATOR 25KW 120/240V 1PHASE NG [1071153]

Generac RG03015ANAX RG SERIES GENERATOR 30KW 120/240V 1PHASE NG [1036446]

Generac RG03624ANAX RG SERIES GENERATOR 36KW 120/240V 1PHASE NG [1035548]

Generac RG04524ANAX RG SERIES GENERATOR 45KW 120/240V 1PHASE NG [1079259]

Generac RG06024ANAX RG SERIES GENERATOR 60KW 120/240V 1PHASE NG [1019916]

C legrand

PRODUCT LAUNCH Plugload Controllable Receptacles

Half & Dual Controllable Decorator Receptacles

PASS & SEYMOUR

Product Features & Benefits

.032 inch thick, brass, triple-wipe power contacts for lasting retention.

Two drive screws anchor strap to back body and face where abrupt removal torque is strongest.

Can be used to control loads using WattStopper® DLM and other building control systems.

Also available: Half-controlled version, that features a factory-broken split-circuit tab, allowing for half of the receptacle to be controlled.



Auto-ground clip assures positive ground.

Controlled receptacle marking is NEMA-approved and compliant with 2014 NEC[®].

Corrosion-resistant, plated steel strap locked into face and back body to resist pulling away from face/body assembly.

Tri-drive steel terminal screws. Internal screw-pressure-plate back and side wire capability. Two back wire holes for more wiring flexibility.



PASS & SEYMOUR®

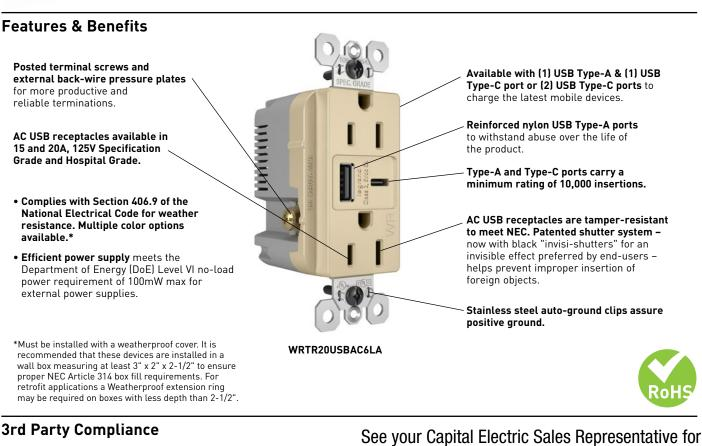
Specification Grade Weather-Resistant USB Charging Receptacles 15 & 20A, Tamper-Resistant



Spec and install the toughest outdoor USB charging receptacle in the industry

WRTR15USBAC6, WRTR20USBAC6

Install the fastest Weather-Resistant USB charging receptacle on the market. Industry-leading charging capacity of 6.0A, shared between both ports. Charge your smartphones, tablets, and laptops up to 40% faster than 3-5A USB chargers, while enjoying the added safety of tamper-resistant receptacles that meet NEC® requirements for outdoor use. These USB receptacles are UL listed to UL498 for weather resistance and comply with section 406.9 of the National Electrical Code. Protects children: patented shutter system helps prevent improper insertion of foreign objects – now with black "invisi-shutters" for an invisible effect. The external brass back wire pressure-plate and posted side-wire terminal screws make installation fast and easy. RoHS compliant.



cULus Listed, UL Listed

US LISTED Complies with test requirements UL 498, UL 1310, Federal Specification WC-596, CSA C22.2 No. 42, CSA C22.2 No. 223

more information.

COMING SOON!

Llegrand[®]

ModPower



WIREMOLD

designed to be better."



Legrand is excited to bring to market the first product evaluated and listed to the **new UL 962A** Supplement SD (Furniture Power Distribution Units for Portable (Moveable) Work Space Tables).

These products are designed to allow for the primary unit to be connected to a wall or floor outlet, via a non-detachable power supply cord. Up to (5) additional units may be connected to the primary unit via interconnecting cords that utilize grounding-type Non-NEMA style connectors.





\$18.99 ea.

21010407-A Smoke Alarm, AC/DC Powered, 10-Year Worry Free [930748]

The Kidde i12010S is an AC/DC powered, ionization smoke alarm that operates on a 120V power source with sealed-in lithium battery backup. This alarm uses ionization sensing technology. Ionization sensing alarms may detect invisible fire particles (associated with flaming fires) sooner than photoelectric alarms. Photoelectric sensing alarms may detect visible particles (associated with smoldering fires) sooner than ionization alarms. Leading authorities recommend that both ionization and photoelectric smoke alarms be installed to help insure maximum detection of the various types of fires that can occur within the home.

\$32.99 ea.

Kidde 21006377-N KN-COSM-IBA - Hardwired Combination Carbon Monoxide & Smoke Alarm [936341]

The Kidde KN-COSM-IBA uses breakthrough technology to offer a fast response to real fires, including smoldering and fast-flaming, as well as protect you from carbon monoxide and dramatically reduce the chance of nuisance alarms. The Intelligent sensor technology combines the detection capabilities of an ionization smoke sensor – which is more likely to detect smaller, less visible fire particles, like those produced by flaming fires – with that of an electrochemical sensor, which is used to detect CO. Since carbon monoxide is present in all fires, having both detection chambers work together in one alarm is a breakthrough in the fire safety industry. When either sensor notices a potential hazard, it will communicate with the other. Depending on what is detected, the alarm will adjust its smoke sensitivity in order to better discriminate between a real hazard and a false one.

\$36.99 ea. Kidde KN-COB-IC AC Hardy

Kidde KN-COB-IC AC Hardwired Operated Carbon Monoxide Alarm [97104] The

Kidde KN-COB-IC is an AC wire-in carbon monoxide alarm that warns you and your family of dangerous carbon monoxide levels. It includes multiple contractor friendly features to ensure easy installation and minimal troubleshooting. This alarm interconnects with up to 24 Kidde devices (of which 18 can be initiation) including smoke alarms, CO alarms and heat alarms on one wiring network. The KN-COB-IC includes a 9V battery backup along with a 10-year limited warranty. 10-Year Life: "If your CO alarm was manufactured prior to 2013, it does not have a 10 year life.

\$44.99 ea.

Kidde 21010408-N Worry-Free AC Hardwired Combination Smoke & Carbon Monoxide Alarm Sealed Lithium Battery Backup [936343]

The Kidde i12010SCO is a hardwired combination smoke and carbon monoxide alarm that contains a 10-year, sealed battery backup. This alarm uses breakthrough technology to offer a fast response to real fires, including smoldering and fast-flaming, as well as protect you from carbon monoxide and dramatically reduce the chance of nuisance alarms. The Intelligent sensor technology combines the detection capabilities of an ionization smoke sensor – which is more likely to detect smaller, less visible fire particles, like those produced by flaming fires – with that of an electrochemical sensor, which is used to detect CO. Since carbon monoxide is present in all fires, having both detection chambers work together in one alarm is a breakthrough in the fire safety industry.

Not all products available at all locations. Please speak to your Capital Electric Sales Representative for more information. Capital Electric is not responsible for misprints or typos. Prices are subject to change without notice.

capitalelectricsupply.com

CKidde

It's 2021. Replace alarms now and don't think about it again until 2031.





Kidde 10-year sealed battery Smoke & CO alarms meet code and save money over the life of the alarm.

Kidde's 10-Year alarms use one battery for the life of each alarm to provide 24/7 protection. Kidde 10-Year alarms are UL Listed, have a 10-Year sealed lithium battery, a 10-year life, and a 10-year warranty.

Make a resolution to protect your home, your family, and your customers with Kidde Fire Safety products. **Available at your local Capital Electric branch**.





As temperatures drop, the risk of carbon monoxide related illnesses rise.

Anytime a fuel burning appliance malfunctions or is improperly installed, CO can quickly reach dangerous levels in the home.

CARBON MONOXIDE SOURCES











vehicles running in garages

fireplaces

aces

gas powered heaters ga wate

gas & oil ga water heaters

gas cooking appliances

Carbon Monoxide is the #1 cause of accidental poisoning deaths in the US.

CO is often called the silent killer because it is odorless, colorless, and tasteless. The only safe way to detect the harmful gas is to install a working CO alarm on each level of the home and near sleeping areas.

Are your customers protected?

STOCK UP ON YOUR NEXT TRIP TO CAPITAL ELECTRIC

Worry-Free Hardwired Combo Alarm with 10yr with battery backup | **21010408-N** Worry-Free Hardwired Interconnect Smoke Alarm with 10yr battery backup | **21010407-A** Hardwired Combo Alarm | **21006377-N** AC Hardwired CO Alarm | **21006406**

Safety during all seasons starts with Kidde.

Broan NuTone AE50110DCL FLEX DC Series Bathroom Exhaust Fan With LED light and Selectable CFM, 50-80-110 [1458093]

Broan NuTone AE50110DC FLEX DC Series Bathroom Exhaust Fan With Selectable CFM, 50-80-110 [1452047]

Ensure comfort in your bathroom with the Broan Flex DC[™] Series Bathroom Exhaust Ventilation Van! This Energy Star certified multi-speed fan gives professionals the flexibility to handle new construction or room-side retrofit installations. This ceiling mounted bathroom exhaust ventilation fan has selectable CFM settings at 50, 80, or 110 running at a quiet operation of <0.3-0.4-0.9 sones and is recommended for bathrooms up to 105 sq. ft. The powerful ventilation reduces humidity to quickly eliminate fogged mirrors and manage moisture. The plug-in, permanently lubricated brushless DC motor is engineered for continuous operation. The compact housing is designed to mount directly to inboard joists, making retrofit or new installation applications easy and simple. Snap-fit Flange Kit will cover the edges of the cutout for a more professional finish and a tighter, leak-free seal. With our TrueSeal[™] damper technology, Flex DC fans reduce air leakage by up to 50% compared to competitive models, resulting in better home performance via blower door tests and reducing cold and warm air back drafts. Retrofit installation is easy and can be done entirely room-side – no need to crawl up into your attic! It can be used over the bathtub or shower with the GFCI circuit. It can also be installed in a wall if mounted 8-ft. or more above the floor. Upgrade your bathroom with the Broan Flex DC[™] Series Bathroom Exhaust Ventilation Van!







ET Basic+ Series

365/24-Hour and 365/7-Day Electronic Controls



Convenient Scheduling, Seamless Integration

Simplify lighting and load schedules, reduce maintenance issues and boost energy efficiency with ET Basic+ Series Electronic Controls. The upgraded controls bring convenience and versatility to a wide range of indoor and outdoor applications and include enhanced features, such as a USB port for schedule backups or transfers. The series includes 24-hour, 7-day or 7-day Astronomic programming options.

\$171.91 ea.

Intermatic ET1105C 24-Hour 1 Circuit Electronic Control, 120-277 VAC, 60 HZ, SPST, Indoor Metal Enclosure [261755]

\$193.40 ea. 111111280464

Intermatic ET1125C 24-Hour 2-Circuit Electronic Control, 120-277 VAC, 60 HZ, 2-SPST, Indoor Metal Enclosure, Mexico Sales Only [280464]

Intermatic ET1705C 7-Day 1-Circuit Electronic Control, 120-277 VAC, 60 HZ, SPST, Indoor Metal Enclosure [281227]

\$214.88 ea.

Intermatic ET1725C 7-Day 2-Circuit Electronic Control, 120-277 VAC, 60 HZ, 2-SPST, Indoor Metal Enclosure [309629]





\$19.89 ea. 1019321 BPK 01301 BL Eiset Alert Hardwired Japiretier

BRK 9120LBL First Alert Hardwired Ionization Smoke Alarm - 10 Year Lithium Battery Backup with Locked Battery Drawer [1019321]



The BRK Brands, Inc. catalog no. 9120LBL (model 9120B) is a wire-in, 120V AC 60Hz single and/or multiple station smoke alarms specifically

designed for residential and institutional applications including sleeping rooms of hospitals, hotels, motels, dormitories and other multi-family dwellings as defined in standard NFPA 101. The 9120LBL complies with UL217, CSFM, NFPA 72, HUD, FHA and other agencies that model their codes after the above agencies. They meet building codes where AC/DC with Silence smoke alarms are required. The alarms are interconnectable with up to 18 devices, of which 12 can be smoke alarms.

\$39.49 ea. 1019322

BRK SC9120LBL First Alert 120V AC/DC Smoke and CO Alarm - 10 Year Lithium Battery Backup with Locked Battery Drawer [1019322]

120V AC/DC Ionization Smoke/CO Alarm with a 10YR Lithium Battery Back-up. The battery drawer is shipped pre-locked so battery will not be discarded prematurely. Under normal conditions you should not have to replace the battery for the life of the alarm.

Easy Installation/Maintenance - Preferred features include a large opening in the mounting bracket for easy access to wiring. Keyhole slots in the mounting bracket eliminate the need to remove the electrical box screws for installation. A battery pull tab keeps the battery fresh until the home is occupied. Battery installation and removal can occur while the unit is mounted to the ceiling or wall via the side load battery compartment. Two locking features are provided to prevent battery theft and/or theft of the unit. Connection to AC power is made with a "Quick-Connect" wiring harness. Installation is quick, easy and cost effective.

Photoelectric Smoke & CO Combo Alarm [1031843]

Low profile design. 10 year tamperproof sealed lithium power cell photoelectric smoke and CO combo alarm with silence feature. Tamper resistant - Locks alarm to mounting bracket to prevent removal of alarm.





Capital Electric





WATERTIGHT WIRING DEVICES

For the Most Demanding Environments.







HUBBELL

The Watertight Wiring Devices line can stand up to regular facility wash-downs, survive mud and standing water, and withstand severe weather exposure.

Typical Applications

- Food Processing
- Water Treatment
- Agriculture
- Outdoor Entertainment
- Amusement Parks
- Factories

HUBBELL[®] Wiring Systems







Fluke 67 MAX Clinical Infrared Thermometer [1603268]

- Clinical infrared thermometer: ± 0.5 °F from 71.6 °F to 109 °F (± 0.3 °C from 22 °C to 43 °C)
- Non-contact thermal scanner device for measurement of human body temperature
- Adjustable alarm visually alerts the user when the temperature exceeds a programmed limit.
- Offers small, lightweight form factor to slip in a coat pocket

Fluke 1587FC 2-IN-1 Insulation Multimeter [1063406] The Fluke 1587 FC Insulation Multimeter features four powerful new diagnostic functions through the Fluke Connect Measurements app:

- Pi/DAR timed ratio tests with TrendIt[™] graphs identifies moisture and contaminated insulation problems faster
- Memory storage through Fluke Connect eliminates writing down results, reduces errors and saves data for historical tracking over time
- Temperature Compensation through app for establishing accurate baselines and relevant historical comparisons
- Historical tracking and trending of assets identifies degradation over time, allows real-time decisions to be made in the field with Fluke Connect® Assets





Fluke 107 ESP CAT III 600V DMM ESP

The Fluke 107 is a compact, easy-to-use digital multimeter made to fit the way you work. It is the perfect first-pass troubleshooting tool: small enough to fit in a shirt pocket or work bag, tough enough to withstand daily use, and extremely simple to use. All without compromising safety. For everyday applications, where True-RMS accuracy isn't needed, the Fluke 107 delivers reliable measurements time after time.

53829

Fluke 9040 Phase Sequence Indicator [53829]

The Fluke 9040 is effective for measuring phase rotation in all areas where three phase supplies are used to feed motors, drives and electrical systems. The Fluke 9040 is a rotary field indicator and can provide clear indication of the 3 phase via an LCD display and the phase rotation direction to determine correct connections. It allows rapid determination of phase sequence and has a voltage (up to 700 V) and frequency range suitable for commercial and industrial applications. The included test probes have a variable clamping range for safe contact, also in industrial sockets.

SMARTBUYS Pricing valid March 1 - April 30, 2021





SMARTBUYS Pricing valid March 1 - April 30, 2021





Louisville FS1506 6' Fiberglass Step Ladder, Type Ia, 300-Pound Load Capacity [4013]

Louisville FS1508 8' Fiberglass Step Ladder, Type Ia, 300-Pound Load Capacity [18874]

This Louisville 8 foot non-conductive fiberglass step ladder has a load capacity of 300lbs, rated ANSI Type IA. This ladder is equipped with the new and innovative Raptor Top with magnet and multiple tool slots, SHOX impact absorption system, new Raptor boots with non-marring bonded tread mechanically fastened to the upper boot to create a secure slip-resistant footing, inside spreader braces, wide back braces, and double-rivet step construction. The Louisville FS1508 step ladder meets or exceeds the safety standards set by ANSI and OSHA.



\$130.99 ea.

Louisville FXP1704 4' Fiberglass Pinnacle Pro Platform Platform Ladder [920345]

\$169.99 ea.

Louisville FXP1706 6' Fiberglass Pinnacle Pro Platform Platform Ladder [920347]

\$212.99 ea.

Louisville FXP1708 8' Fiberglass Pinnacle Pro Platform Platform Ladder [920348]





Milwaukee 2853-22PO M18 FUEL 18-Volt Lithium-Ion Brushless Cordless 1/4 in. Impact Driver Kit with Two Batteries, Drill Bits, PACKOUT Case [1606044] Milwaukee's M18 FUEL™ ¼" Impact Driver is the Fastest, Most Compact, and Most Powerful tool in its class. The POWERSTATE™ Brushless motor delivers up to 2,000in-Ibs of torque and up to 30% Faster Driving speed, increasing your productivity for the most demanding fasteners on the job. With the Most Compact impact driver at only 4.59" in length, you will have more access in tight spaces.



Hammer Drill and 1/4" Hex Impact Driver [1271938] INCLUDES:

- (1) M12 FUEL[™] 1/2" Hammer Drill (2504-20)
- (1) M12 FUEL[™] 1/4" Hex Impact Driver (Tool Only) (2553-20)
- (1) M12[™] REDLITHIUM[™] CP2.0 Battery (48-11-2420)
- (1) M12[™] REDLITHIUM[™] XC 4.0 Extended Capacity Battery Pack (48-11-
- 2440)
- (2) Belt Clip
- (1) Contractor Bag



\$19.99 ea.

Milwaukee 48-22-0325G Compact Wide Blade Magnetic Tape Measure [1605800]

The Milwaukee 25 ft. Compact Magnetic Tape Measures have up to 15 ft. of reach and a magnet that easily attaches to EMT & steel studs. The tape is wear and impact-resistant with nylon blade protection and an additional anti-tear coating on the first 6 in. of the blade, reducing tape tear. Built to withstand the jobsite, the compact measuring tapes are constructed with a 5-point reinforced frame for impact resistance. The tape measures feature double-sided printing with blueprint scale allowing users to easily read and transfer measurements, increasing their productivity.



Milwaukee 2505-22 M12 FUEL™ Installation Drill/Driver Kit [1470018]

- 4-1 DEDICATED SOLUTIONS
- 4 interchangeable solutions provide maximum versatility

Each attachment connects in 16 different positions for access at almost every angle



Milwaukee ELG3D Empire 125 Ft Green Self-Leveling 3-Point Laser [1605500]



SMARTBUYS Pricing valid March 1 - April 30, 2021





Milwaukee ELGC Empire 75 Ft Green Self-Leveling Cross Line Laser [1605501] Self-Leveling 3-Point Laser provides a bright, durable and compact, alkaline powered laser level solution that can assist in a variety of layout applications. The bright green laser provides the user pronounced visibility when working with the laser level, even in well-lit conditions. This green laser level is powered by 4 AA Alkaline batteries giving the users up to 30-hours plus of continuous runtime, allowing for less downtime versus competitive alkaline laser solutions. The laser has a locking pendulum and rugged over-molded housing, allowing it to withstand impact if dropped and maintain proper calibration. This 3 point laser level also features powerful rare earth magnets that aid the user when splitting the beam over a steel track. The Green Self-Leveling 3-Point Laser (eLG3D) comes with a 1-year Limited Lifetime Warranty.



Milwaukee 3510-21 USB Rechargeable Green 3-Point Laser [1605489]

This USB Rechargeable Green 3 Point Laser is powered by REDLITHIUM[™] USB, delivering you all-day runtime and uncompromised visibility. The highintensity laser beams allow the green points to be visible up to 150' for fast, accurate point transfer.



Milwaukee 3521-21 USB Rechargeable Green Cross Line Laser [1605490] This USB Rechargeable Green Cross Line Laser is


runtime and uncompromised visibility. The high-intensity laser beams allow you to see the green lines up to 100' for fast and accurate leveling and alignment.



Milwaukee 3522-21 USB Rechargeable Green Cross Line & Plumb Points Laser [1605491]

Milwaukee's USB Rechargeable Green Cross Line and Plumb Points Laser is powered by REDLITHIUM[™] USB, delivering all day runtime and uncompromised visibility. The high-intensity laser beams allow you to see the green beams, lines, and plumb points up to 100' for fast and accurate leveling and alignment.





Milwaukee 48-35-1111 Responsive Laser Alignment Target [1605497]

- High Visibility Illumination
- Responsive Centering Alignment
- Wide Magnetic Base
- 1/4" & 1cm Increments
- Hang Hole
- High Contrast Reflective
 Surface
- Rare Earth Magnets
- For use with Green Lasers
- Limited Lifetime Warranty



Milwaukee 48-35-1311 360° Laser Bracket [11605498]

This 360° Laser Bracket is an adaptable laser attachment that contributes to the fastest laser setup. With the Multi-Plane Rotational Adjustment, you can easily mount lasers on flat, horizontal, or vertical materials. The amplified rare earth magnets provide a strong hold onto metal surfaces.







Milwaukee 3622-21 M12™ Green Cross Line & Plumb Points Laser Kit [1605493]

The Milwaukee M12[™] Green Cross Line & Plumb Points Laser provides all day runtime and best visibility in its class. Using the M12[™] REDLITHIUM[™] 3.0 CP Battery, you get 15+ hours of continuous runtime for ultimate productivity. The high-intensity green laser offers you superior visibility up to 125' for long-range applications.





INSPECTABLE Pre-Insulated Mechanical Connectors

Performance Versatility Simplicity





Single- and Dual-Sided Entry Insulated Multi-Tap Connectors, and Two Wire In-line and Offset Insulated Splicer-Reducers with a Broad Wire Range of 750 kcmil to 14 AWG

See your Capital Electric Sales Representative for more information. ***Item Not In Stock - Special Order Only***





Increase productivity and decrease fatigue using iTOOLco's All JackTM. Install pipe, lights, cabinets, drywall, temporary dust barriers and much more with this innovative jack designed to lift and support the weight of your workpiece while you anchor it into position.

High ceilings and ladder work are not a problem for this dynamic tool. Reach from 58" to a staggering height of 13'6". The industrial gas shock ensures a snug, stable support that stays in place while you complete the installation. Once your workpiece is secured into place, simply remove the All Jack™ by releasing the shock. More powerful than a typical support pole, the All Jack's gas shock can handle your most challenging jobs.







Holds workpiece in place at various angles



One handed gas shock operation



Perfect for overhead & lift work

FASTER SAFER WORKSPACE

GROUND ROD DAWGTM DRIVE GROUND RODS SAFELY IN SECONDS



Safely drive 1/2", 3/8", 5/8", and 3/4" rods from the ground in under a minute with iTOOLco's Ground Rod Dawg™. Once rod is driven down far enough the tool will hammer from top to finish driving rod under grade levels from ground.

WE HAD A LARGE DATA CENTER THAT REQUIRED GROUND RODS TO BE DRIVEN ALL AROUND THE BUILDING. The iTOOLco Ground Rod Dawg[™] was a real time saver and provided safety we never knew existed. We used to drag a ladder around and drive rods from the top. Not anymore! Thanks for another fantastic tool iTOOLco.

Gordon Gebman Foreman Omega Electric







Safely drive rods from ground



Tool locks into hammer drill



Fits 1/2", 5/8" and 3/4"

iTOOLco GRD01 Ground Rod Dawg [1258895]

FASTER SAFER WORKSPACE

PULLING FROM REMOTE LOCATIONS **IS NO LONGER A CHALLENGE**







- 4 Speed dual capstan
- 40' & 108' per minute on 1,500 lb large capstan
- 18' & 50' per minute on 3,000 lb small capstan
- · Built-in rope engagement capstan switch
- High-capacity rechargeable batteries
- Changes from side pull to overhead, underground or truck hitch

MODEL: CM3K

Cordless Cannon 3K[™] (Includes CM3K-1 & C3KAP) 48"H x 21.5"L x 21.5"W 130 LB.









Ridgid 26092 Model 1224 Pipe Threading Machine, 36/12 RPM Pipe Threading Machine with Hammer Chuck, 1/2-Inch to 4-Inch Pipe Dies and NPT Threading Die Head

[204135] Item not in stock - special order only.

- An induction motor helps minimize noise.
- A special capacitor-start / capacitor-run motor allows the 1224 to thread a full range of material where voltage drop is experienced.
- 1/4"-2" Universal Die Head; 2 1/2"-4" receding die head allows cutting of tapered or straight NPT/NPSM or BSPT/BSPP threads.
- Constant and proper lubrication of dies and workpiece with through-head oiling.



979428

Ridgid 67182 Model 300 Compact Threading Machine [979428] Item not in stock - special order only.



Ridgid 21898 SeekTech ST-305 Line Transmitter, Line Tracer and Underground Line Locator, Yellow, Small [1141655] Item not in stock special order only.

RIDGID

SMART**BUYS**

Ridgid 44473 SR-24 Line Locator with Bluetooth® and GPS [1453295] Item not in stock special order only.



Pricing valid March 1 - April 30, 2021





NEW PRODUCT!

REMOVE THE TARGET.



NEW!! Greenlee ESG105LXR11 105mm Gator® Guillotine Remote Cable Cutter, 120V Charge [1579030] Item not in stock - special order only.

- Remote control cable cutter with end position blade recognition
- Can be used in either hand held or remote configuration
- Tool comes standard with remote control (BTC3GL), rigging harness (BTC3-LH),120v Makita charger and two 4.0Ah batteries, Hard side metal case

ESG105LXR REMOTE CABLE CUTTER WITH CUT CONFIRMATION

Professional. Nothing Less."

398373

Greenlee CS-8000 (50121260) Circuit Seeker

[398373] Item not in stock - special order only.

- Advanced patented non-directional sensing technology
- Superior sensitivity and functionality providing for accurate tracing & locating
- Ergonomic receiver with information-rich full-color graphical LCD
- Graphics and audible signal provide quick and easy way to understand tracing feedback
- Traces concealed wiring, locates junction boxes, and finds breakers for live or open circuits
- Locates and identifies blown fuses
- Finds shorts and breaks in conductors
- Low pitch, high volume audible indicator
- User-selectable automatic or manual gain capability for fast, convenient use
- Can be used on GFCI protected circuits
- Automatic backlight on receiver maximizes battery life
- Supports transmitter-to-receiver distances up to 4 miles for closed circuit tracing
- Lifetime Limited Warranty







916972

Greenlee 854DX (52067299) Single Shoe Electric Conduit Bender

[916972] Item not in stock - special order only.

- VERSATILE 1 shoe bends ½" to 2" EMT, IMC and Rigid conduit
- ACCURATE Absolute encoder stops bending at precise angles
- RELIABLE Solid state electronics rated for 1,000,000+ bends.
- Simple switching between vertical and horizontal bending configurations
- Digital pendant sets angle and monitors process
- Solid state system eliminates arcing and prevents damage from temporary power loss







NEW TOOLS GREENLEE GATOR INSULATED CRIMPERS AND CUTTERS -not in stock - special order only-



EK425VXD011 Crimper, 6T V, CJD30 120V [1556508]

ES32HVX11 Cutter

V, 32MM, 120V

(PVC)

[1556516]



EK425VXK11 Crimper 6T V, CJK. 120V [1556511]



ESC35HVX11

Cutter, V, 35MM,

120V (PVC)

[1556517]

Crimper 6T V, 6ID, 120V (PVC) [1556515]

EK628VX11 **Crimper 6T** V, CJ22 120V [1550969]



ESC50HVX11 Cutter, V, 50MM, 120V (PVC) [1556518]



NEW!! FIRST OF THEIR KIND INSULATED CRIMPERS AND CUTTERS

The new Greenlee Gator Insulated Series batterypowered hydraulic cutting and crimping tools feature a patent-pending design to help protect operators from electrical shock up to 1000V

The Tri-Insulation Barrier impedes voltage from discharging between the tool head and tool body.

Each tool undergoes dielectric testing as part of our production process to assure voltage protection up to 1000V.

Brush guarded heads, which aid in avoiding accidental contact with conductors.

Insulated Crimping Tools:

EK6IDCVX – 6-Ton In-Line Indenter • EK622CVX – 6-Ton In-Line Crimper • EK628VX – 6-Ton In-Line Crimper • EK425VX – 6-Ton In-Line Crimper

Insulated Cutting Tools: • ESC50HVX – In-Line Cable Cutter • ESC35HVX – In-Line Cable Cutter • ES32HVX – In-Line Cable Cutter • ESC25HVX – In-Line ACSR Cutter • ES20HVX – In-Line ACSR Cutter





Greenlee G1 Cordless G1 Versi-Tugger™ Handheld 1000 LB Puller

[1500842] Item not in stock - special order only.

- Handheld, Cordless Puller
- Constant pull force up to 600 lbs
- Unload Poly Line In Seconds After A Pull Line slides off tapered capstan when spool wall is removed, no need to reverse the drill
- Pull 68% faster than manual pulling
- Works most 18v-20v cordless drills •
- Adjustable boom The 17" rotatable boom guickly adjusts to fit each job with 3 length positions to choose from. Extend the boom with 1" rigid conduit
- Universal Pulling Head One-size-fits-all pulling head attaches quickly to any size conduit from 1/2" - 4"

NEW PRODUCTS!







KLEIN TOOLS.

\$16.99 ea.

NEW!! Klein Tools 60388 Heavy Knit Hat [1613303]

- Knit hat is made from heavy knit to provide extra warmth in cold weather
- Limited edition vintage Klein Tools logo prominent on front of hat
- Durable construction with smooth seams and snag resistant
- Wide cuff keeps ears extra warm and blocks wind
- Snug fit for warmth and comfort in cold elements
- Made of 98% Polyester, 2% Spandex
- One size fits most

\$13.50 ea.

NEW!! Klein Tools 60391 Knit Beanie [1613304]

The Knit Beanie from Klein Tools provides a layer of protection from cold temperatures and the wind. Beanie is fleece-lined and ribbed-knit for a snug fit. Wear under a hard hat or alone. All black knit beanie features high-visibility yellow band on trim. Winter Gear from Klein Tools provides ultimate warmth options so you can focus on getting the job done.

- Knit Beanie is fleece lined for extra comfort and warmth
- Ribbed-knit for a snug fit
- Wear under a hard hat or alone

\$13.00 ea.

NEW!! Klein Tools 60132 Heat Exchange Balaclava [1479310]

- Balaclava is a stretchable one-piece fleece for ultimate warmth
- Extra layer of wind-protectant fabric on mouth and neck panel
- Designed with hinged top and can be used as a neck gaiter
- Long length to keep your neck warm
- 3-panel construction for comfort
- Flat lock seams won't irritate skin
- One size fits most
- Machine washable

SMARTBUYS Pricing valid March 1 - April 30, 2021



\$33.60 ea.

Klein Tools 56048 Rechargeable Headlamo with Strap, 400 Lumen All-Day Runtime, Auto-Off [1584395]

Klein Tools' rechargeable headlamp provides three modes to fit your task: a bright, 22-hour floodlight; a brighter 12-hour focused spotlight, and a super-bright 400 lumen boost mode.



\$299.00 ea.

NEW!! Klein Tools Tl250 Thermal Imager [1583666] The Klein Tools Tl250 is an easy-to-use, USB rechargeable Thermal Imager. The large LCD displays unseen hot and cold spots for instant troubleshooting. Excellent resolution with over 10,000 pixels and your choice of three color palettes. The meter provides high and low temperature points, crosshairs to pinpoint specific temperatures, and options for temperature alarms. The addition of a microSD® Card (optional) allows the meter to capture and store images for reporting.







\$33.59 ea.

other tight spaces near energized sources.

Klein Tools 33734INS Slim-Tip Insulated Screwdriver Set, Phillips, Cabinet, Square, 4-Piece [1563897] Klein Tools' Slim-Tip Insulated Screwdrivers have slim profile tips that allow for greater access into terminal blocks, slim-style breakers, or



Klein Tools' Slim-Tip Insulated Screwdrivers have slim profile tips that allow for greater access into terminal blocks, slim-style breakers, or other tight spaces near energized sources.









Heater [79490]

- Convection heats the room rapidly, without uneven hot and cold zones, providing comfort from floor to ceiling.
- Heat your space without kicking up dust or other allergens. The natural convection airflow doesn't rely on a blower or fan to move warm air throughout the room.
- Wire up and connect this baseboard quickly and easily with its large wiring compartment, dual knockouts and built-in cable clamp.
- For maximum efficiency, the unit converts all incoming electric energy into heat, according to Department of Energy standards.
- For worry-free warmth, these UL Listed baseboard heaters offer an overheat protection feature that prevents the unit from running when its air intake is blocked.



For quiet, comfortable heating, choose these baseboard heaters. These fan-free heating units deliver warmth and comfort in a low-profile housing that's safe to install on the wall or directly on carpet, tile or other flooring.

Marley QPH4A Portable Unit Heater [243888]

When the temperature drops, bring in some extra warmth with a heavyduty portable heater. With the option to go freestanding or mount it on the wall or ceiling, it fits perfectly in your garage, workshop or jobsite.

- Two heat settings: 9,100 BTUs (2,667 Watts), 13,650 BTUs (4,000 Watts)
- Permanently lubricated, unit-bearing fan motor
- Three-way bracket lets you position unit on floor or other flat surface, or mount to ceiling or wall
- Adjustable thermostat to maintain heating comfort levels
- Compact and easy to carry with built-in handles
- 6 ft. cord included





For true zonal heating in a compact design that fits in anywhere, choose QMARK wall heater CZ1512T. Its fast-response heating element kicks in quickly, providing warmth for your bedroom, bathroom or hallway. The patented clip-n-fit system, thermal fuse and self-hold limit makes installing it on the wall safe and easy.





QMark / Marley high-capacity, heavy-duty fan forced wall heaters are designed for use almost anywhere in commercial or industrial areas requiring high capacity and quick recovery. They perform exceptionally well in such applications as commercial buildings, entryways, hotels, offices, restaurants and stores.



\$361.17 ea. WILLING CONTRACT STREAM Marley MUH0381 208V 3000W Unit Heater [94495] This rugged unit heater works well in industrial settings. Install

I his rugged unit heater works well in industrial settings. Install it in factories, warehouses, garages, stairwells, power stations or mechanical rooms. Its powerful output capacity even makes it suitable for heating your loading dock or other indoor/outdoor transition spaces.



MANUFACTURER'S INDEX

3M	
Arlington	
BRK	1, 50, 51
Broan NuTone	
Cablofil/Legrand	10
Connectrac/Legrand	2, 3
Cooper Lighting Solutions	1, 11-18
Eaton B-Line	40
Eaton Bussmann	19
Eaton Crouse-Hinds	4
Federal Signal	
Fluke	53
Generac	41
Greenlee	63-66
Hubbell Wiring	
ILSCO	58
Intermatic	
iTOOLco	59-61
Kichler	10

Klein Tools
Light Efficient Design8
Lightolier by Signify23
Lithonia Lighting/Acuity5-7
Louisville Ladder54
Lutron
Marley1, 69, 70
Milbank
Milwaukee55-57
nVent CADDY 30, 31
nVent ERICO 28, 29
Pass & Seymour/Legrand 42, 43
Progress Lighting
RAB
Ridgid62
Schneider/Square D 33-35
Sylvania20
Wiremold/Legrand 44





capitalelectricsupply.com

ТМ